


America's Favorite Garage Doors®



# A SLEEK

Avante® garage doors are designed with architects, contractors and homeowners in mind. With a sleek aesthetic and section seal, these doors are the perfect choice to modernize any home. Not only can they transform garages, they can also be used as an indoor loft partition or as versatile solarium doors. Many glass options are available to control the degree of light transmission and privacy.





Frame Detail



Section Joint Seal



Reinforcing Fin\* (Double car doors)

Models AZ5U, AZ6U

Models AZ5, AZ6

#### STYLE AND CONSTRUCTION

- Aluminum frame provides a virtually maintenance-free, long-lasting door.
- Intellicore® polyurethane insulated rails and stiles. (Models AZ5U and AZ6U)
- Many glass and panel options available.
- Section joint seal helps keep out air and water.
- Integral reinforcing fin provides increased strength and longevity. (Available on double car models)
- Heavy-duty steel ball bearing rollers with nylon tires provide quiet operation.

\*Doors wider that 14' include built-in reinforcing fin. Standard doors 12' and under do not use built-in reinforcing fin. Usage on widths 12'2" to 14' depend upon glass weight. WINDCODE® doors may vary. Contact your Clopay Dealer for details. Calculated door section R-value is in accordance with DASMA TDS-163.



# FRAME/SOLID PANEL COLOR OPTIONS

Clear Aluminum

Standard White (Painted)

Bronze (Painted)

Chocolate (Painted)





Dark Bronze (Anodized) Due to the anodizing process, color variation may occur. The use of "Bronze (Painted)" is recommended for a more consistent bronze finish color.

#### CUSTOM PAINT OPTIONS

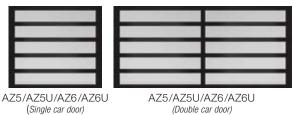
Custom colors make Avante® garage doors personal. Choose a Color Blast® finish or RAL Powder Coating to create the perfect door. The only limit is your imagination! See your Clopay Dealer for details.



Models AZ5U and AZ6U not available with RAL Powder Coat finish.



#### DOOR DESIGNS



(Double car door)

#### **HARDWARE**

Attractive color-matched aluminum grip handles.

Available in all standard color options.

# WARRANTIES



LIMITED **3YR** WARRANTY

### **GLASS/PANEL OPTIONS**

MODELS AZ5, AZ5U



Clear Acrylic



Gray Acrylic



Bronze Acrylic



White Acrylic



Black Acrylic



Frosted Acrylic



Clear Anodized (Color-matched to frame)

MODELS AZ6, AZ6U



Clear Glass\*



Gray Tinted Glass\*



Bronze Tinted Glass\*



Mirrored Glass\*



Obscure Glass\*



Frosted Glass\*



Clear Anodized (Color-matched to frame)

- Glass available in single pane or insulated (laminated and mirrored glass not available insulated).
- Panels can be aluminum to match the aluminum frame. Glass/acrylic panels may be combined with aluminum panels. Custom glass and colors available.
  - \*Glass is tempered.

Acrylic windows require special cleaning. Never use products that contain ammonia or petroleum products to clean acrylic. Please visit www.clopaydoor.com/acrylic for complete details. See your Clopay Dealer for details. Or for more information scan the code to the right.



Doors available to meet many regional wind load requirements.

WINDCODE® doors over 16' wide may have reinforcement hardware that shows through the glass panels of the door.



# PANEL CONFIGURATIONS (Examples of common sizes shown below)

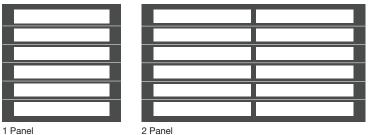
MODELS AZ5/AZ5U - 7'6" TO 8'0" HIGH DOORS

1 Panel Up to 10'2" Wide


Up to 9'0" Wide

2 Panel 10'3" to 20'2" Wide

MODELS AZ6/AZ6U - 7'6" TO 8'0" HIGH DOORS



2 Panel 9'1" to 17'2" Wide



3 Panel 17'3" to 20'2" Wide





MADE IN USA

Visit clopaydoor.com or call 1-800-2CLOPAY (225-6729) for more information on Clopay, America's Favorite Garage Doors.

Follow us on













© 2022 Clopay Corporation. All rights reserved. RSDR-AVANTEAZSS-22

imagine

OPEN CAMERA AND POINT!